

DC COMPONENTS CO., LTD.

RECTIFIER SPECIALISTS

SD103AW THRU SD103CW

TECHNICAL SPECIFICATIONS OF SCHOTTKY BARRIER RECTIFIER VOLTAGE RANGE - 20 to 40 Volts CURRENT - 0.35 Ampere

FEATURES

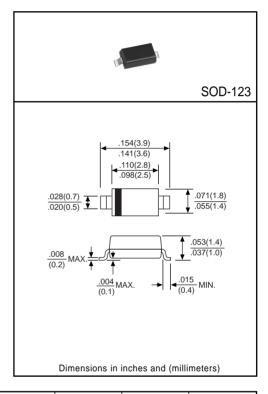
- * For general purpose applications
- * Low turn-on voltage
- * Fast switching time
- * Protected by a PN junction guard ring against excessive voltage, such as electrostatic discharge(ESD)

MECHANICAL DATA

- * Case: Molded plastic
- * Epoxy: UL 94V-0 rate flame retardant
- * Terminals: Solder plated, solderable per
 - MIL-STD-202E, Method 208 guaranteed
- * Mounting position: Any
- * Weight: 0.008 grams Approx.

MAXIMUM RATINGS AND ELECTRICAL CHARACTERISTICS

Ratings at 25°C ambient temperature unless otherwise specified. Single phase, half wave, 60Hz, resistive or inductive load. For capacitive load, derate current by 20%.



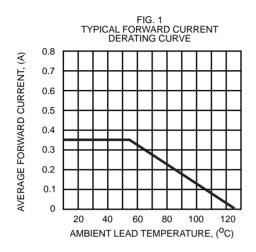
		SYMBOL	SD103AW	SD103BW	SD103CW	UNITS
Maximum Recurrent Peak Reverse Voltage		VRRM	40	30	20	Volts
Maximum RMS Voltage		VRMS	28	21	14	Volts
Maximum DC Blocking Voltage		VDC	40	30	20	Volts
Maximum Average Forward Rectified Current at TA=55°C		Ю	0.35			Amps
Peak Forward Surge Current at t=10µS		IFSM	2.0			Amps
Maximum Instantaneous Forward Voltage	@ IF=0.2A	VF	0.6			Volts
	@ IF=0.02A		0.37			
Maximum DC Reverse Current		IR	5.0 @ VR=30V	5.0 @ VR=20V	5.0 @ VR=10V	μAmps
Typical Thermal Resistance (Note1)		RθJA	300			°C/W
Typical Junction Capacitance (Note 2)		Cı	50		pF	
Storage Operating Temperature Range		TJ, TSTG	-55 to +125			°C

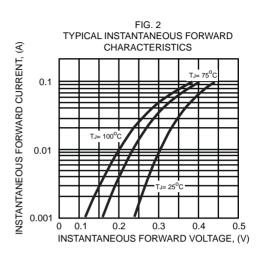
Note: 1. Terminals maintained at specified at ambient temperature.

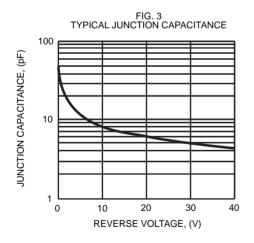
2. Measured at 1 MHz and applied reverse voltage of 0 volts.

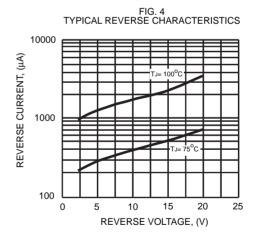
REV-3,MAR,2017 1 www.dccomponents.com

RATING AND CHARACTERISTIC CURVES (SD103AW THRU SD103CW)









Disclaimer

Any Customer or user of this document or products described herein in such applications shall assume all risks of such use and will agree to hold *DC COMPONENTS* are harmless against all damages.

DC COMPONENTS disclaims any and all liability arising out of the application or use of any product, including consequential or incidental damages. It is the customer's responsibility to validate that a particular product with the properties described in the product specification is suitable for use in a particular application.

DC COMPONENTS reserve the right to make modifications, enhancements, improvements, corrections or other changes without further notice to this document and any product described herein , and disclaim any and all liability for any errors, inaccuracies or incompleteness contained in any datasheet or in any other disclosure relating to any product.

Unless otherwise in writing, *DC COMPONENTS* products are intended for use as general electronic components in standard applications (eg: Consumer electronic, Computer equipment, Office equipment, etc.), and not recommended for use in a high specific application where a failure or malfunction of the device could result in human injury or death (eg: Aerospace equipment, Submarine cables, Combustion equipment, Safety devices, Life support systems, etc.)

Customers using or selling *DC COMPONENTS* products not expressly indicated for use in such applications do so at their own risk. If customer intended to use *DC COMPONENTS* standard quality grade devices for applications not envisioned by *DC COMPONENTS*, please contact our sales representatives in advance.

