

DC COMPONENTS CO., LTD.

RECTIFIER SPECIALISTS

1N5817FL THRU 1N5819FL

TECHNICAL SPECIFICATIONS OF SCHOTTKY BARRIER RECTIFIER VOLTAGE RANGE - 20 to 40 Volts CURRENT - 1.0 Ampere

FEATURES

- * For general purpose applications
- * Low turn-on voltage
- * Fast switching time
- * Ideal for surface mounted applications

MECHANICAL DATA

- * Case: Molded plastic
- * Epoxy: UL 94V-0 rate flame retardant
- * Terminals: Solder plated, solderable per

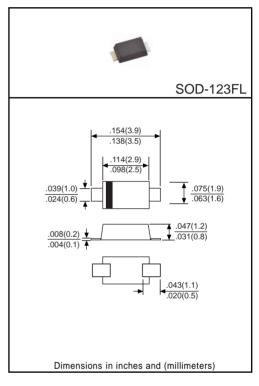
MIL-STD-750, Method 2026 guaranteed

* Mounting position: Any

* Weight: 0.017 grams Approx.

MAXIMUM RATINGS AND ELECTRICAL CHARACTERISTICS

Ratings at 25°C ambient temperature unless otherwise specified. Single phase, half wave, 60Hz, resistive or inductive load. For capacitive load, derate current by 20%.

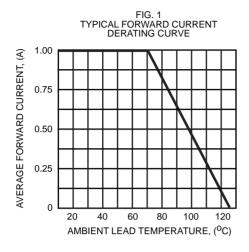


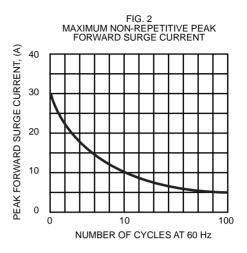
	SYMBOL	1N5817FL	1N5818FL	1N5819FL	UNITS
Maximum Recurrent Peak Reverse Voltage	VRRM	20	30	40	Volts
Maximum RMS Voltage	VRMS	14	21	28	Volts
Maximum DC Blocking Voltage	VDC	20	30	40	Volts
Maximum Average Forward Rectified Current at TA=70°C	lo	1.0			Amps
Peak Forward Surge Current 8.3 ms single half sine-wave superimposed on rated load (JEDEC Method)	IFSM	30			Amps
Maximum Instantaneous Forward Voltage at IF=1.0A	VF	0.45	0.55	0.60	Volts
Maximum DC Reverse Current at Rated DC Blocking Voltage	lR	1.0			mAmps
Typical Junction Capacitance	Сл	120			pF
Storage Operating Temperature Range	TJ, TSTG	-55 to +150			°C

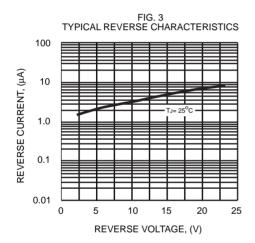
Note: Measured at 1 MHz and applied reverse voltage of 4.0 volts.

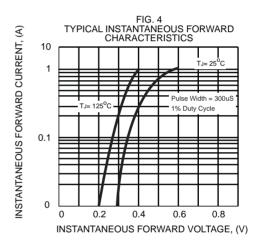
REV-3,MAR,2017 1 www.dccomponents.com

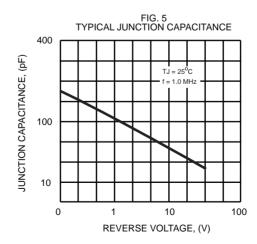
RATING AND CHARACTERISTIC CURVES (1N5817FL THRU 1N5819FL)











Disclaimer

Any Customer or user of this document or products described herein in such applications shall assume all risks of such use and will agree to hold *DC COMPONENTS* are harmless against all damages.

DC COMPONENTS disclaims any and all liability arising out of the application or use of any product, including consequential or incidental damages. It is the customer's responsibility to validate that a particular product with the properties described in the product specification is suitable for use in a particular application.

DC COMPONENTS reserve the right to make modifications, enhancements, improvements, corrections or other changes without further notice to this document and any product described herein , and disclaim any and all liability for any errors, inaccuracies or incompleteness contained in any datasheet or in any other disclosure relating to any product.

Unless otherwise in writing, *DC COMPONENTS* products are intended for use as general electronic components in standard applications (eg: Consumer electronic, Computer equipment, Office equipment, etc.), and not recommended for use in a high specific application where a failure or malfunction of the device could result in human injury or death (eg: Aerospace equipment, Submarine cables, Combustion equipment, Safety devices, Life support systems, etc.)

Customers using or selling *DC COMPONENTS* products not expressly indicated for use in such applications do so at their own risk. If customer intended to use *DC COMPONENTS* standard quality grade devices for applications not envisioned by *DC COMPONENTS*, please contact our sales representatives in advance.

