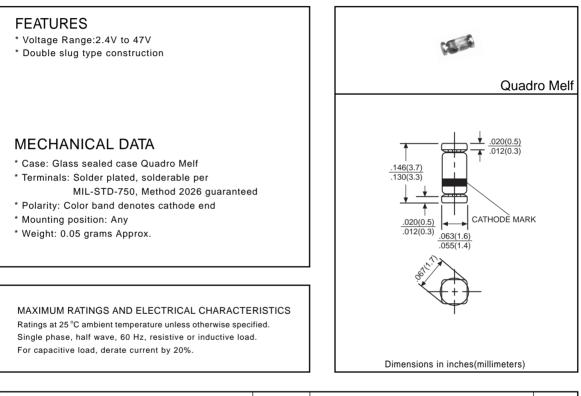


TECHNICAL SPECIFICATIONS OF GLASS SILICON ZENER DIODES



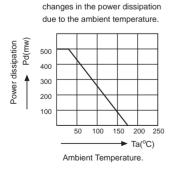
	SYMBOL	VALUE	UNITS				
Zener Current see Table "Characterisitics"							
Power Dissipation at Tamb=25°C	Ptot	500 ⁽¹⁾	mW				
Junction Temperature	Тј	175					
Storage Temperature Range	Tstg	-55 to + 175	°C				
Thermal Resistance Junction to Ambient Air			K/mW				
	DUA	-	Тур.				
	RthA	-	Min.				
		0.3(1)	Max.				
			Volts				
Forward Voltage at IF=100mA		-	Тур.				
	VF	-	Min.				
		1	Max.				
1)Valid Provided that leads are kept at ambient temperature at a distance of 8 mm from case.							

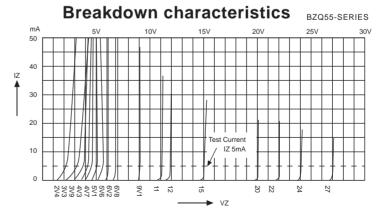
NOTE: Standard Zener Voltage Tolerance ± 5%

RATING AND CHARACTERISTIC CURVE	S (BZQ55C SERIES)
--	-------------------

TYPE	Nominal Zener Voltage Vz@IzT		Zener Test Current I _{ZT}	Maximum Zener Impedance		I _{ZK}	Maximum Reverse Leakage Current	
				Z _{ZT@} I _{ZT}	Z _{ZK@} I _{ZK}		I _{R @} V _R	
	Volts		mA	Ohms	Ohms	mA	μA	Volts
BZQ55C2V4	2.28	2.56	5	85	600	1	50	1
BZQ55C2V7	2.5	2.9	5	85	600	1	10	1
BZQ55C3V0	2.8	3.2	5	85	600	1	4	1
BZQ55C3V3	3.1	3.5	5	85	600	1	2	1
BZQ55C3V6	3.4	3.8	5	85	600	1	2	1
BZQ55C3V9	3.7	4.1	5	85	600	1	2	1
BZQ55C4V3	4.0	4.6	5	75	600	1	1	1
BZQ55C4V7	4.4	5.0	5	60	600	1	0.5	1
BZQ55C5V1	4.8	5.4	5	35	550	1	0.1	1
BZQ55C5V6	5.2	6.0	5	25	450	1	0.1	1
BZQ55C6V2	5.8	6.6	5	10	200	1	0.1	2
BZQ55C6V8	6.4	7.2	5	8	150	1	0.1	3
BZQ55C7V5	7.0	7.9	5	7	50	1	0.1	5
BZQ55C8V2	7.7	8.7	5	7	50	1	0.1	6.2
BZQ55C9V1	8.5	9.6	5	10	50	1	0.1	6.8
BZQ55C10	9.4	10.6	5	15	70	1	0.1	7.5
BZQ55C11	10.4	11.6	5	20	70	1	0.1	8.2
BZQ55C12	11.4	12.7	5	20	90	1	0.1	9.1
BZQ55C13	12.4	14.1	5	26	110	1	0.1	10
BZQ55C15	13.8	15.6	5	30	110	1	0.1	11
BZQ55C16	15.3	17.1	5	40	170	1	0.1	12
BZQ55C18	16.8	19.1	5	50	170	1	0.1	13
BZQ55C20	18.8	21.2	5	55	220	1	0.1	15
BZQ55C22	20.8	23.3	5	55	220	1	0.1	16
BZQ55C24	22.8	25.6	5	80	220	1	0.1	18
BZQ55C27	25.1	28.9	5	80	220	1	0.1	20
BZQ55C30	28	32	5	80	220	1	0.1	22
BZQ55C33	31	35	5	80	220	1	0.1	24
BZQ55C36	34	38	5	80	220	1	0.1	27
BZQ55C39	37	41	2.5	90	500	1	0.1	30
BZQ55C43	40	46	2.5	90	600	1	0.1	30
BZQ55C47	44	50	2.5	110	700	1	0.1	30

NOTE: Standard Zener Voltage Tolerance ± 5%





Disclaimer

Any Customer or user of this document or products described herein in such applications shall assume all risks of such use and will agree to hold *DC COMPONENTS* are harmless against all damages.

DC COMPONENTS disclaims any and all liability arising out of the application or use of any product, including consequential or incidental damages. Statement regarding the suitability of products for certain types of applications are based on *DC COMPONENTS*'s knowledge of typical requirements that are often placed on *DC COMPONENTS* products in generic applications. Such statements are not binding statements about the suitability of products for aparticular application. It is the customer's responsibility to validate that a particular product with the properties described in the product specification is suitable for use in a particular application.

DC COMPONENTS reserve the right to make modifications, enhancements, improvements, corrections or other changes without further notice to this document and any product described herein, and disclaim any and all liability for any errors, inaccuracies or incompleteness contained in any datasheet or in any other disclosure relating to any product. Parameters provided in datasheets and specifications may vary in different applications and performance may vary over time. All operating parameters, including typical parameters, must be validated for each customer application by the customer's technical experts. Product specifications do not expand or otherwise modify *DC COMPONENTS*'s terms and conditions of purchase, including but not limited to the warranty expressed therein.

Unless otherwise in writing, *DC COMPONENTS* products are intended for use as general electronic components in standard applications (eg: Consumer electronic, Computer equipment, Office equipment, etc.), and not recommended for use in a high specific application where a failure or malfunction of the device could result in human injury or death (eg: Aerospace equipment, Submarine cables, Combustion equipment, Safety devices, Life support systems, etc.)

Customers using or selling *DC COMPONENTS* products not expressly indicated for use in such applications do so at their own risk. If customer intended to use *DC COMPONENTS* standard quality grade devices for applications not envisioned by *DC COMPONENTS*, please contact our sales representatives in advance.

