

DC COMPONENTS CO., LTD.

RECTIFIER SPECIALISTS

US2AF THRU US2MF

TECHNICAL SPECIFICATIONS OF SURFACE MOUNT ULTRA FAST RECTIFIER VOLTAGE RANGE 50 to 1000 Volts CURRENT 2.0 Amperes

FEATURES

- * Ideal for surface mounted applications
- * Low leakage current
- * Glass passivated junction
- * High efficiency

MECHANICAL DATA

* Case: Molded plastic

* Epoxy: UL 94V-0 rate flame retardant *Terminals: Solder plated, solderable per

MIL-STD-750, Method 2026

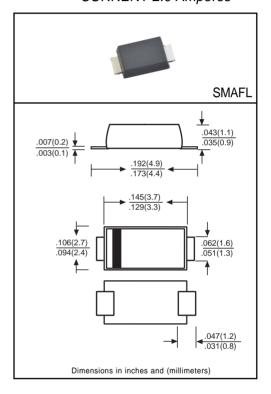
* Polarity: As marked * Mounting position: Any

* Weight: 0.03 gram

MAXIMUM RATINGS AND ELECTRICAL CHARACTERISTICS

Ratings at 25 °C ambient temperature unless otherwise specified. Single phase, half wave, 60 Hz, resistive or inductive load.

For capacitive load, derate current by 20%.



		SYMBOL	US2AF	US2BF	US2DF	US2GF	US2JF	US2KF	US2MF	UNITS
Maximum Recurrent Peak Reverse Voltage		Vrrm	50	100	200	400	600	800	1000	Volts
Maximum RMS Voltage		VRMS	35	70	140	280	420	560	700	Volts
Maximum DC Blocking Voltage		VDC	50	100	200	400	600	800	1000	Volts
Maximum Average Forward Rectified Current at TA = 65°C		lo	2.0							Amps
Peak Forward Surge Current IFM(surge): 8.3 ms single half sine-wave superimposed on rated load (JEDEC method)		IFSM	50						Amps	
Maximum Forward Voltage at 2.0A DC		VF	1.0 1.3				1.65		Volts	
Maximum DC Reverse Current at Rated DC Blocking Voltage	@TA = 25°C	lR	5.0							μAmps
	$@T_A = 125^{\circ}C$		100							
Maximum Reverse Recovery Time (Note 1)		trr		50 75				nSec		
Typical Thermal Resistance (Note 2)		Reja	75						°C/W	
Operating and Storage Temperature Range		TJ, TSTG	-55 to +150						٥C	

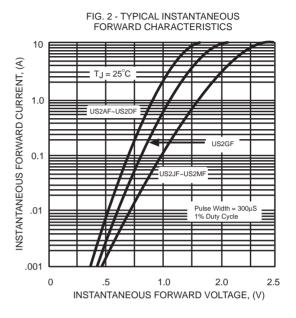
NOTES: 1. Test Conditions: IF=0.5A, IR=1.0A, IRR=0.25A.

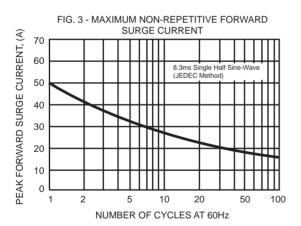
2. P.C.B. mounted with 0.5x0.5 in 2 (12.7x12.7mm 2) copper pads to each terminal.

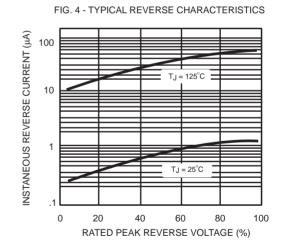
REV-3,MAR,2017 1 www.dccomponents.com

RATING AND CHARACTERISTIC CURVES (US2AF THRU US2MF)

FIG. 1 - TYPICAL FORWARD **CURRENT DERATING CURVE** 3.0 2.5 AVERAGE FORWARD CURENT, (A) 2.0 1.5 Single Phase 1.0 Half Wave 60Hz Inductive Load 0.5 0 0 25 50 75 100 125 150 175 AMBIENT TEMPERATURE (OC)







Disclaimer

Any Customer or user of this document or products described herein in such applications shall assume all risks of such use and will agree to hold *DC COMPONENTS* are harmless against all damages.

DC COMPONENTS disclaims any and all liability arising out of the application or use of any product, including consequential or incidental damages. Statement regarding the suitability of products for certain types of applications are based on DC COMPONENTS's knowledge of typical requirements that are often placed on DC COMPONENTS products in generic applications. Such statements are not binding statements about the suitability of products for aparticular application. It is the customer's responsibility to validate that a particular product with the properties described in the product specification is suitable for use in a particular application.

DC COMPONENTS reserve the right to make modifications, enhancements, improvements, corrections or other changes without further notice to this document and any product described herein, and disclaim any and all liability for any errors, inaccuracies or incompleteness contained in any datasheet or in any other disclosure relating to any product. Parameters provided in datasheets and specifications may vary in different applications and performance may vary over time. All operating parameters, including typical parameters, must be validated for each customer application by the customer's technical experts. Product specifications do not expand or otherwise modify *DC COMPONENTS* s terms and conditions of purchase, including but not limited to the warranty expressed therein.

Unless otherwise in writing, *DC COMPONENTS* products are intended for use as general electronic components in standard applications (eg: Consumer electronic, Computer equipment, Office equipment, etc.), and not recommended for use in a high specific application where a failure or malfunction of the device could result in human injury or death (eg: Aerospace equipment, Submarine cables, Combustion equipment, Safety devices, Life support systems, etc.)

Customers using or selling *DC COMPONENTS* products not expressly indicated for use in such applications do so at their own risk. If customer intended to use *DC COMPONENTS* standard quality grade devices for applications not envisioned by *DC COMPONENTS*, please contact our sales representatives in advance.

